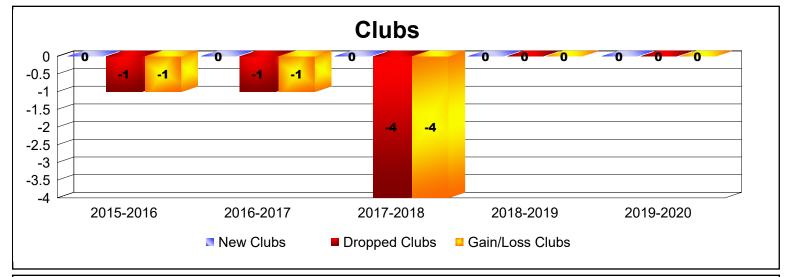
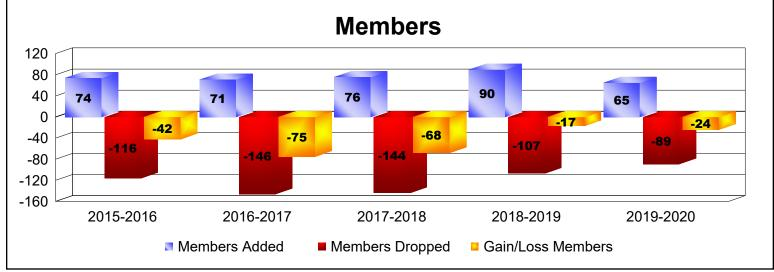
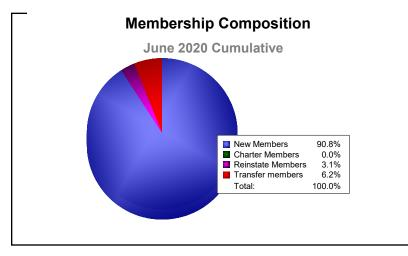
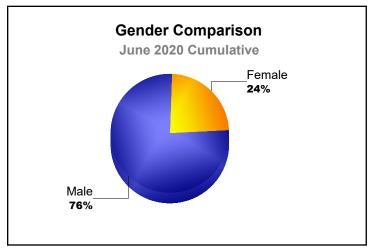
District 5M 13 As of June 2020 Cumulative

Year	New Clubs	Dropped Clubs	Gain/ Loss Clubs	New Members	Charter Members	Reinstate Members	Transfer Members	Total Member Added	Total Members Dropped	Gain/ Loss Members
2015-2016	0	-1	-1	59	3	4	8	74	-116	-42
2016-2017	0	-1	-1	64	0	1	6	71	-146	-75
2017-2018	0	-4	-4	63	0	3	10	76	-144	-68
2018-2019	0	0	0	75	1	5	9	90	-107	-17
2019-2020	0	0	0	59	0	2	4	65	-89	-24
Average	0	-1	-1	64	1	3	7	75	-120	-45









MBR0065 Page 1 of 1 7/7/2020 3:39:11AM